



## Austerity and health inequalities

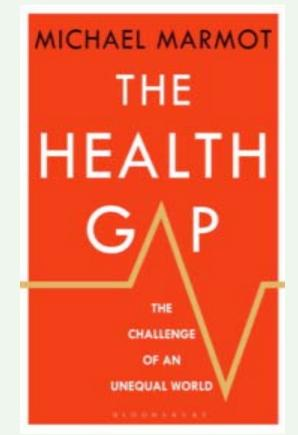
Prof Sir Michael Marmot www.instituteofhealthequity.org @MichaelMarmot

> Trinity College Dublin 5 Feb 2018





## What good does it do to treat people and send them back to the conditions that made them sick?





Michael Marmot

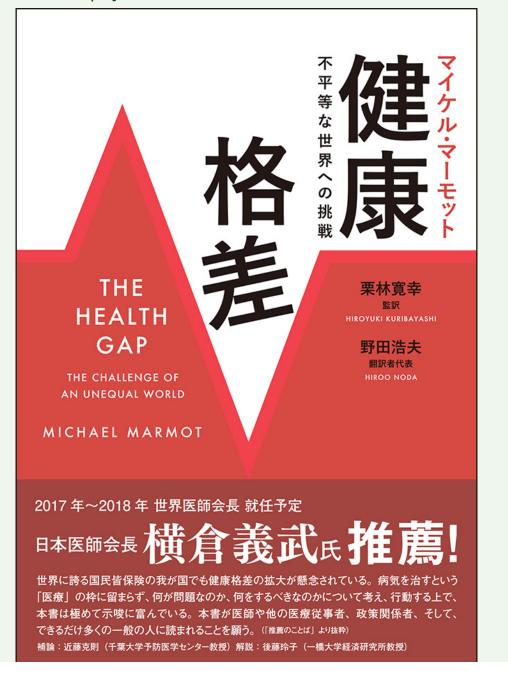
UCL Ir

# La salute disuguale










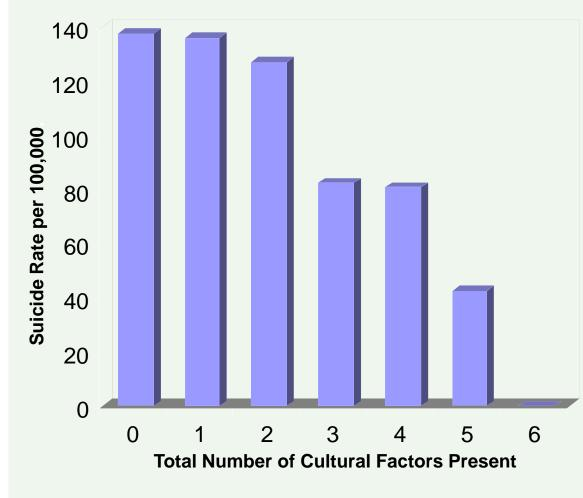








## Aboriginal Youth Suicide by Factors Present



#### **Cultural Factors:**

- Self-government
- Land claim participation

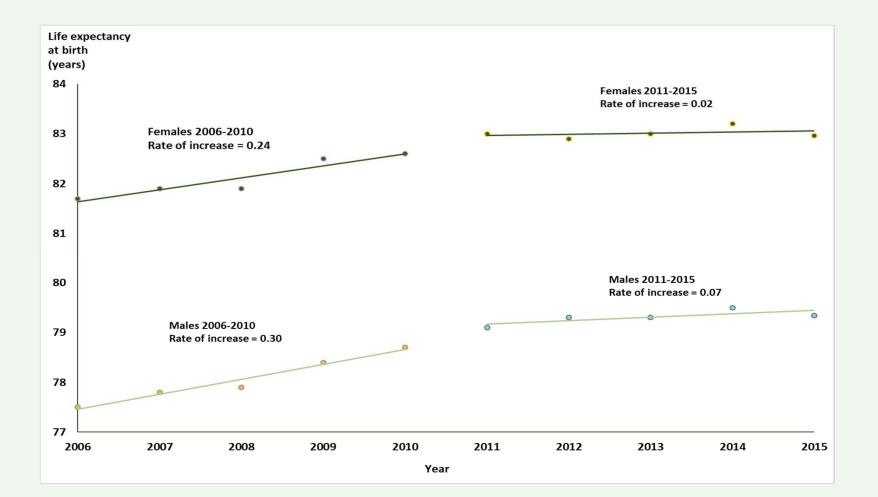
#### **Community Control:**

- Health services
- Education
- Cultural facilities
- Police/fire services





#### Life expectancy England 2006-2015





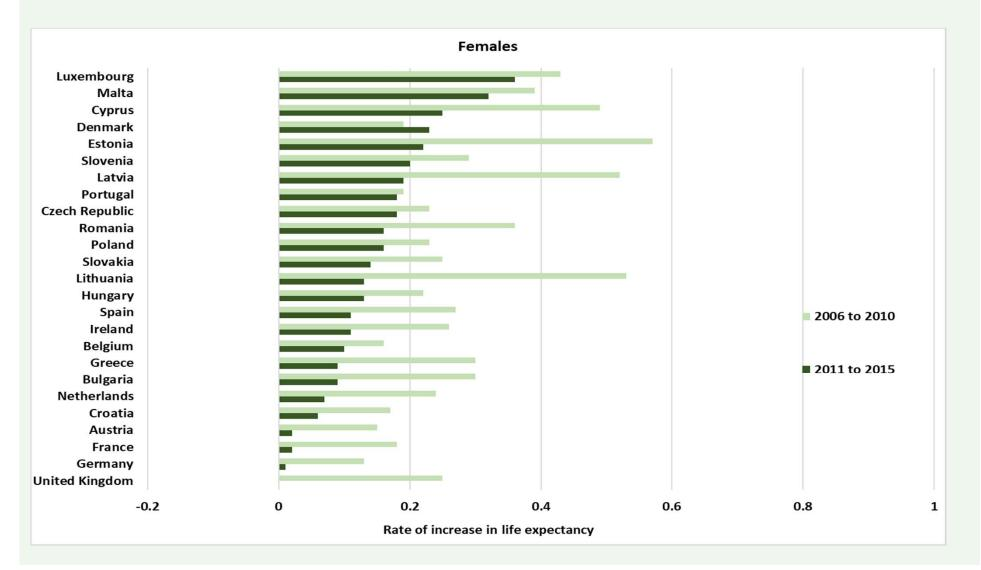
## Life Expectancy increase 2006-, 2011-2015

	Males					
Estonia						
Malta						
Luxembourg						
Cyprus						
Slovenia						
Lithuania						
Poland						
Hungary						
Denmark						
Ireland						
Czech Republic						
Latvia						
Belgium						
Slovakia						
Portugal		2006 to 2010				
Spain						
Croatia						
Greece		■ 2011 to 2015				
France						
Netherlands						
Austria						
Romania						
Bulgaria						
United Kingdom						
Germany						
-0	.2 0 0.2 0.4 0.6	0.8 1				
Rate of increase in life expectancy						



**UCL** 

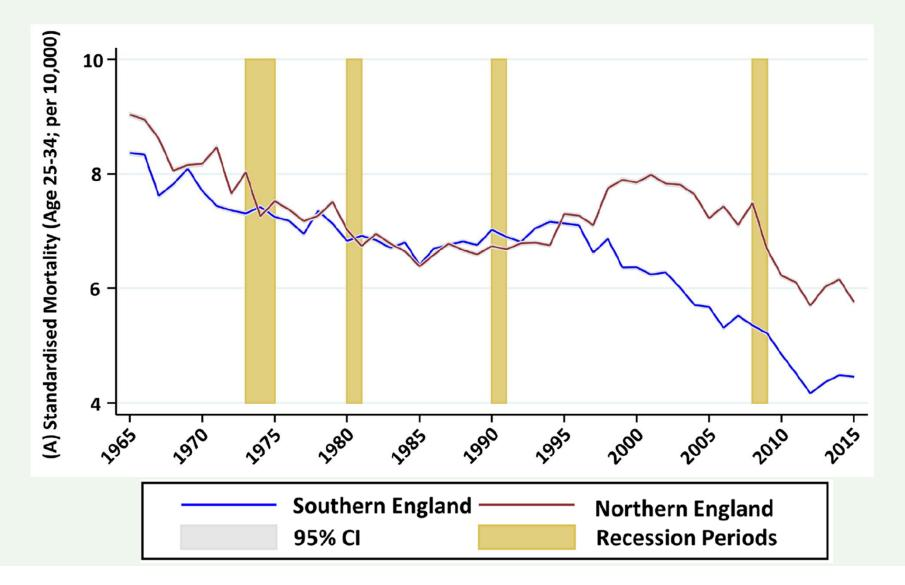
#### Life expectancy increase 2006-, 2011-2015







#### **Mortality England North and South 25-34**







## Can strategies to reduce health inequalities work?

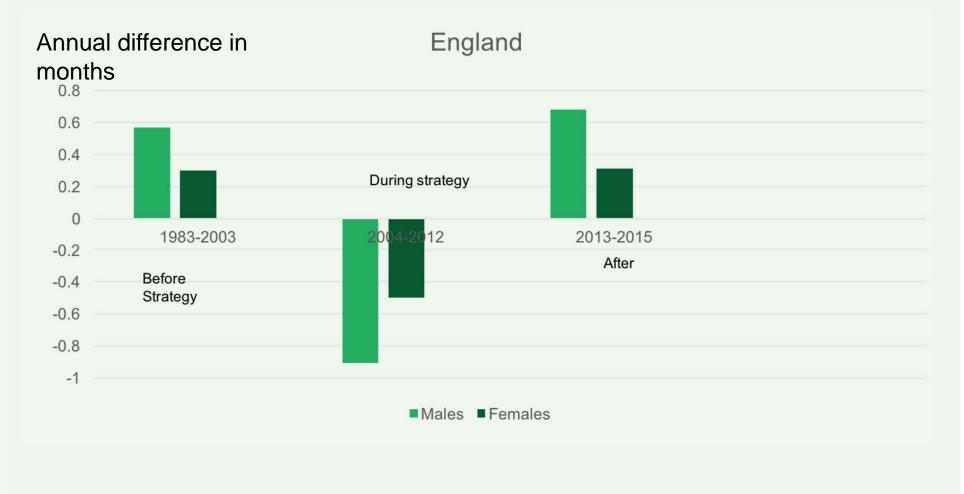
#### New Labour did have a strategy

#### Any evidence?





# Trends in life expectancy gap between most deprived areas and the average



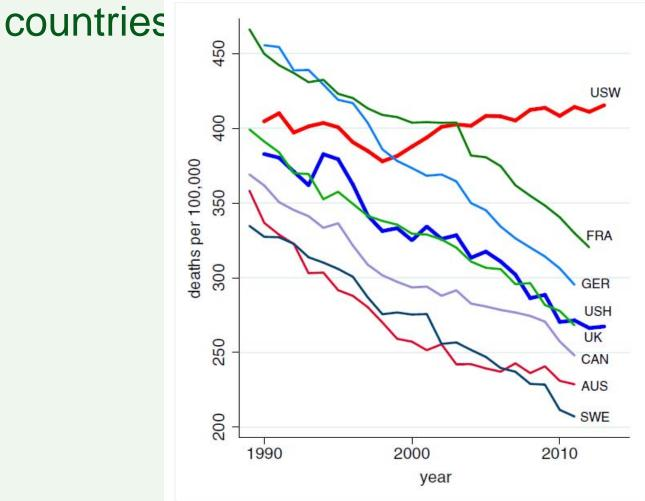




#### **Does the USA represent the future?**



## Alf-cause mortality, ages 45–54 for US White non-Hispanics, US Hispanics and 6 comparison



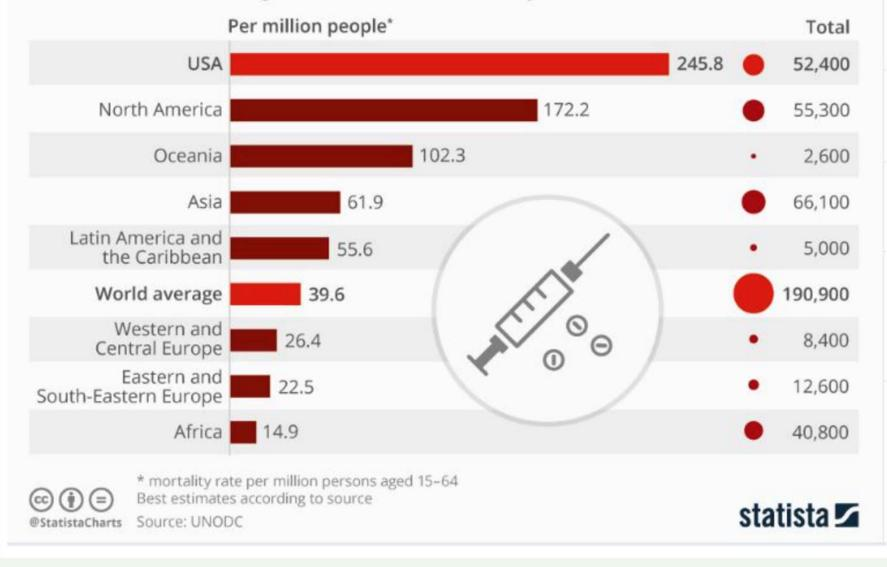
US White non-Hispanics (USW), US Hispanics (USH), France (FRA), Germany (GER), United Kingdom (UK), Canada (CAN), Australia (AUS), Sweden (SWE).

Case & Deaton, PNAS, 2015



#### America Has The Highest Drug-Death Rate in the World

Estimated number of drug-related deaths and mortality rate 2015

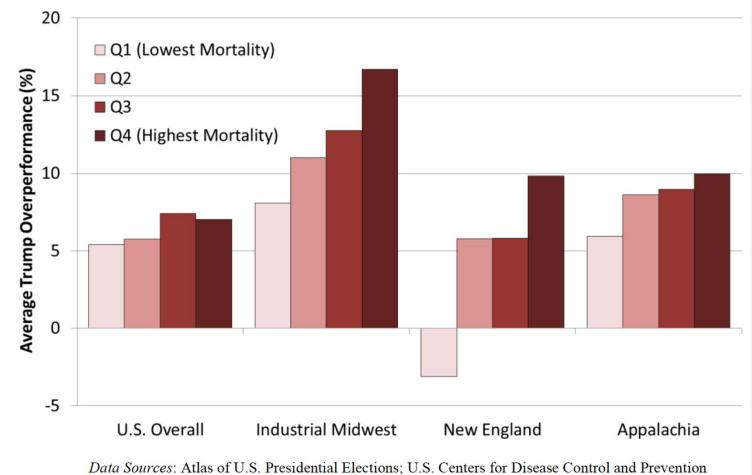






#### When all else seems lost...

FIGURE 1. TRUMP OVERPERFORMANCE, BY DRUG, ALCOHOL AND SUICIDE MORTALITY RATE QUARTILE

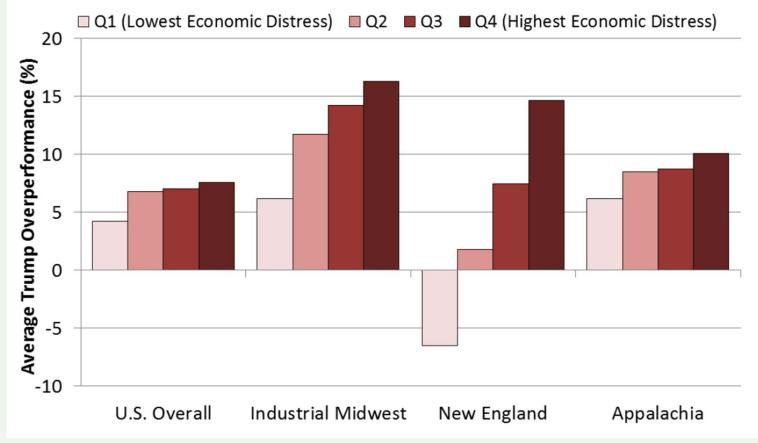






#### Things really were bad

## FIGURE 2. TRUMP OVERPERFORMANCE, BY ECONOMIC DISTRESS AND WORKING CLASS PRESENCE



Monnat Penn State Research Brief 12/04/16





"Mental and behavioural disorders, such as depression, anxiety, and drug use, are the primary drivers of disability worldwide and caused over 40 million years of disability in 20 to 29-year-olds" in 2010

Institute of Health Metrics, Global Burden of Disease Report 2012

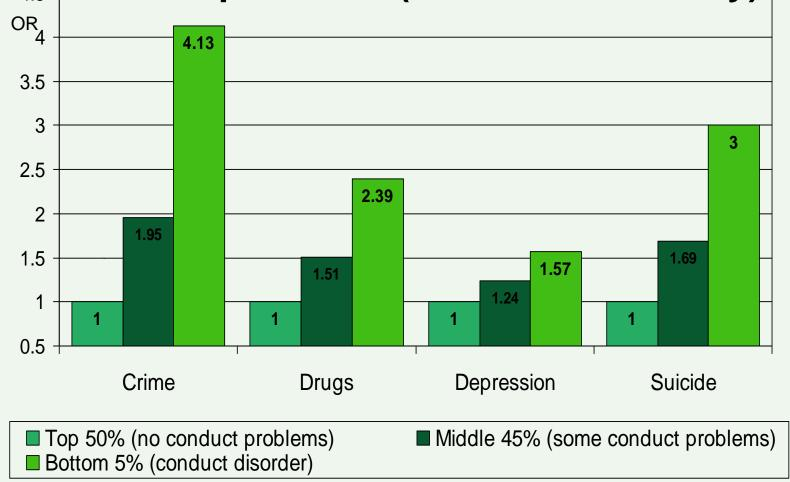


## **Risk factors for depression**

	Level of evidence
Low socioeconomic position	Very convincing
Low education	Very convincing
Unemployment and under employment	Very convincing
Food insecurity and early nutrition deficiency	Strong
Gender inequity	Strong
Low income	Strong



#### Long term outcomes associated with childhood behavioural problems (New Zealand study)



Source: L. Friedli & M. Parsonage (2007) Mental health promotion: Building an economic case. Based on: Fergusson et al (2005) J. Child Psychl & Psych 46 (8): 837-849



Material, psychosocial, political empowerment

Creating the conditions for people to have control of their lives <text><text><text><text>

The CSDH – closing the gap in a generation 2005-2008

The Marmot Review – Fair Society Healthy Lives 2009/10



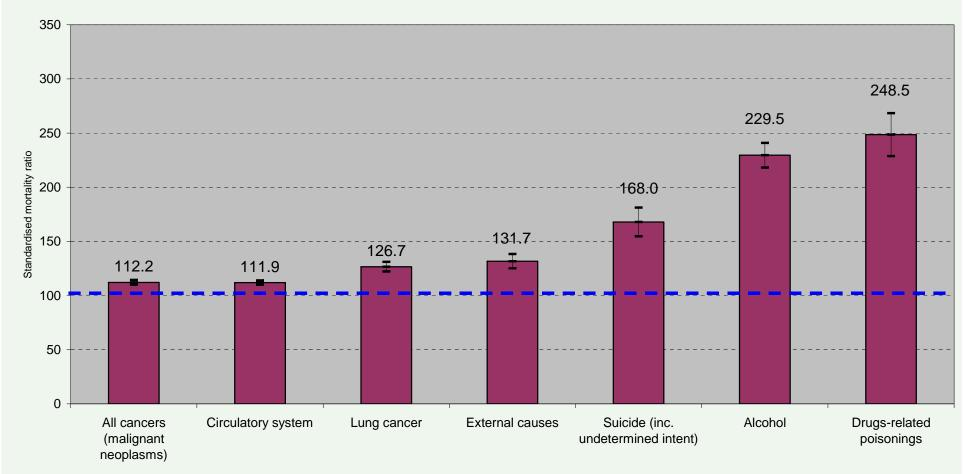
# The mind is gateway by which social determinants affect ill-health.

- Mental illness and well-being.
- Psychosocial pathways to physical illness
  - -Behaviours
  - -Stress pathways



#### SMRs by cause, all ages: Glasgow relative to Liverpool & Manchester

All ages, both sexes: cause-specific standardised mortality ratios 2003-07, Glasgow relative to Liverpool & Manchester, standardised by age, sex and deprivation decile Calculated from various sources



Source: Walsh D, Bendel N., Jones R, Hanlon P. It's not 'just deprivation': why do equally deprived UK cities experience different health outcomes? Public Health, 2010



## Health improvement in difficult times

- A major element of the excess risk of premature death seen in Scotland is psychosocially determined
- Study evidence of low sense of control, self efficacy and self esteem in population in these areas



#### Marmot Review: 6 Policy Objectives

- A. Give every child the best start in life
- B. Enable all children, young people and adults to maximise their capabilities and have control over their lives
- C. Create fair employment and good work for all
- D. Ensure healthy standard of living for all
- E. Create and develop healthy and sustainable places and communities
- F. Strengthen the role and impact of ill health prevention



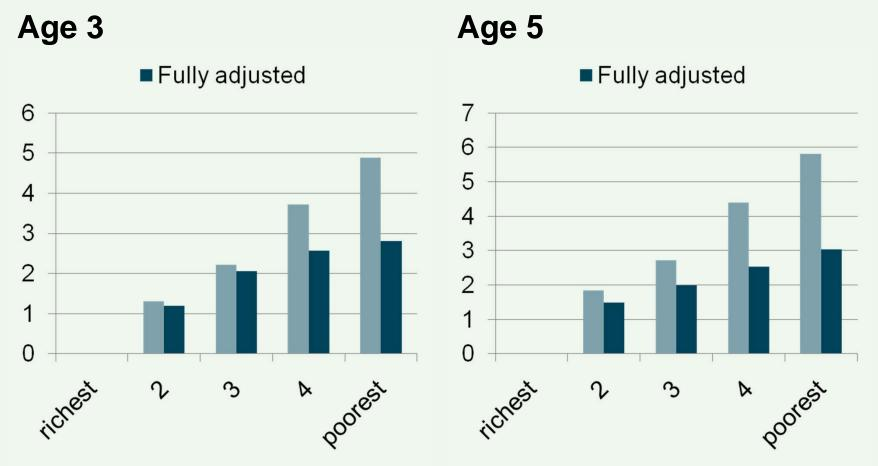
#### Marmot Review: 6 Policy Objectives

#### A. Give every child the best start in life

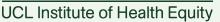
- B. Enable all children, young people and adults to maximise their capabilities and have control over their lives
- C. Create fair employment and good work for all
- D. Ensure healthy standard of living for all
- E. Create and develop healthy and sustainable places and communities
- F. Strengthen the role and impact of ill health prevention



#### Socio-emotional difficulties at age 3 and 5: Millennium Cohort Study

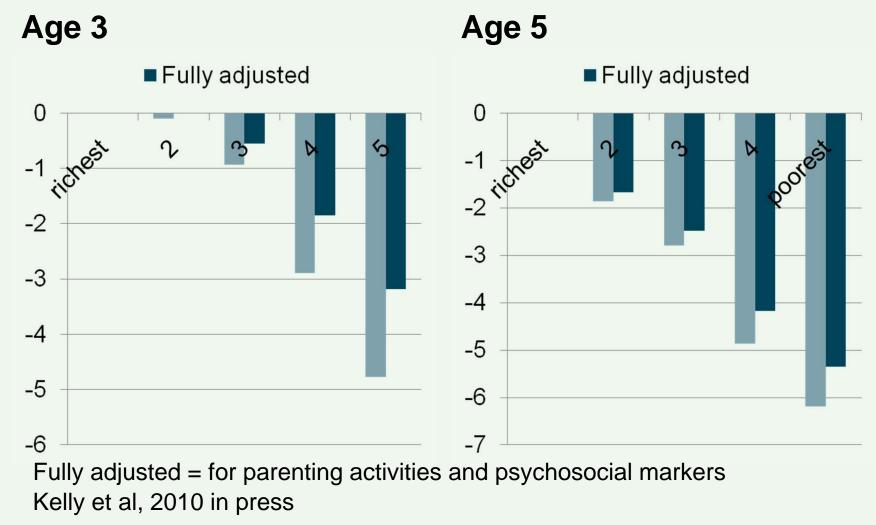


Fully adjusted = for parenting activities and psychosocial markers Kelly et al, 2010





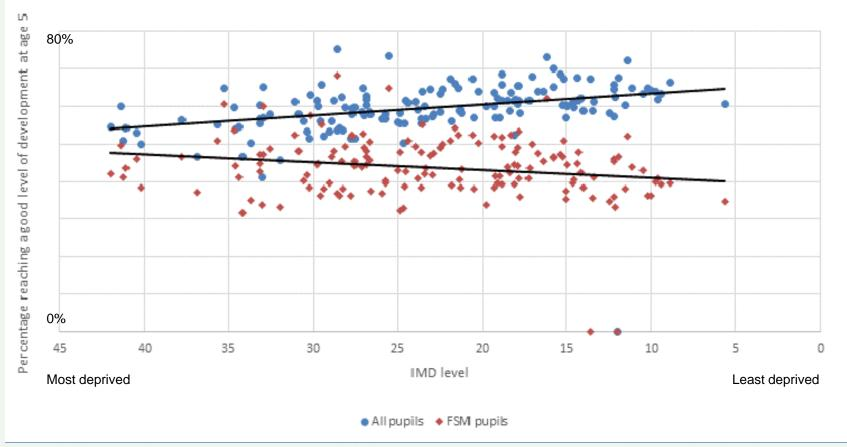
#### Verbal ability at age 3 and 5 by family income: Millennium Cohort Study





## Level of development at end of reception

The percentage of children achieving a good level of development at the end of reception 2013/14, IMD 2015







#### Level of development at end of reception

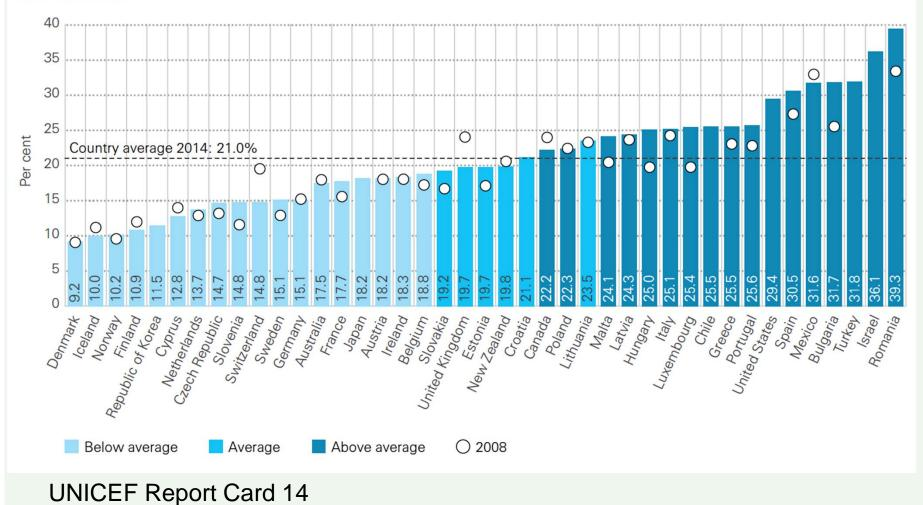
England and selected local	Level of development at age 5, 2013/14			
authority areas	All pupils (%)	FSM pupils (%)	Gap between all and FSM pupils (percentage point)	
England	60.4	44.8	15.6	
Hackney	64.9	60.7	4.2	
Bath and North East Somerset	62.5	33	29.5	



## Child poverty (<60% median income)

**Figure 1.1** An average of one in five children in rich countries lives in relative income poverty Percentage of children aged 0–17 living in a household with income lower than 60 per cent of the median,

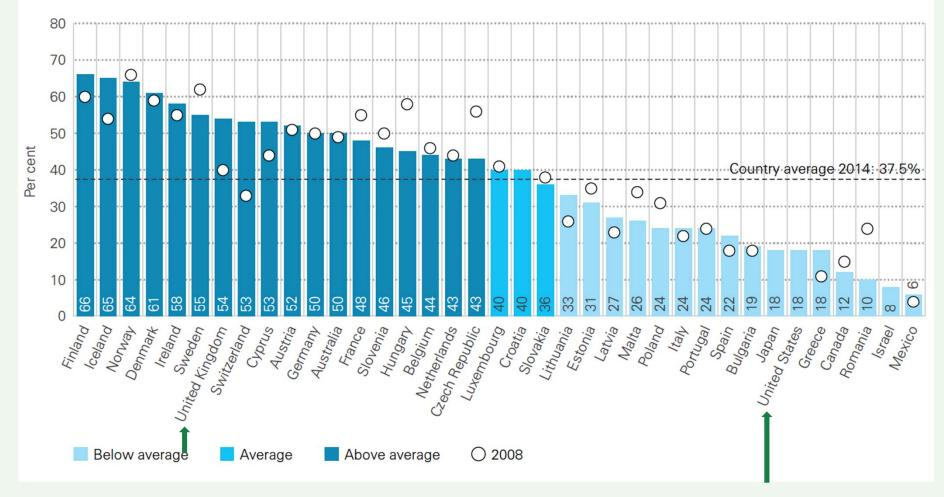
2014 and 2008





#### Reducing child poverty by social transfers

**Figure 1.2 Finland, Iceland and Norway are most effective in reducing child poverty** Percentage reduction in the rate of child poverty due to social transfers, 2014 and 2008



Poor child outcomes in relation to maternal mental health status (per cent)



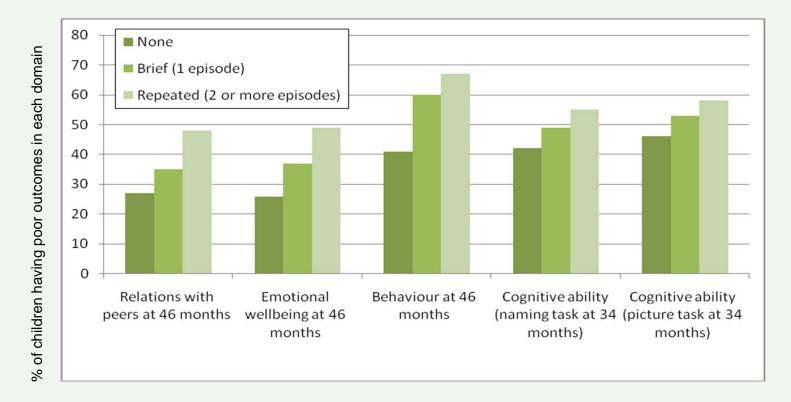
UCL Institute of Health Equity





## Increase in the number of parents with good mental health

Poor child outcomes in relation to maternal mental health status (%)

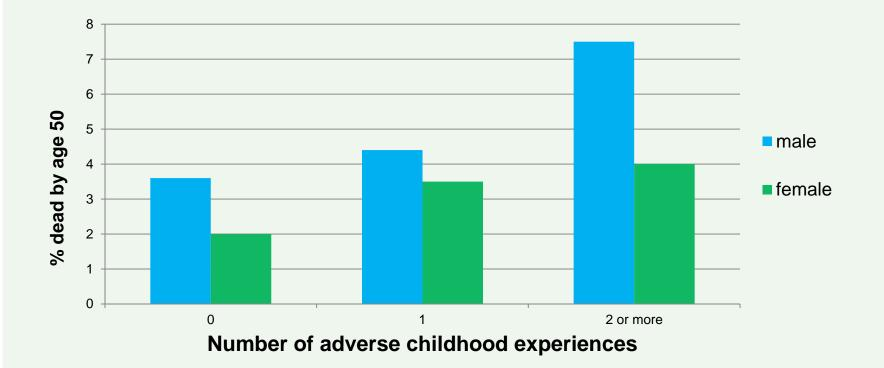


Marryat L and Martin C (2010) Growing up in Scotland: Maternal mental health and its impact on child behaviour and development





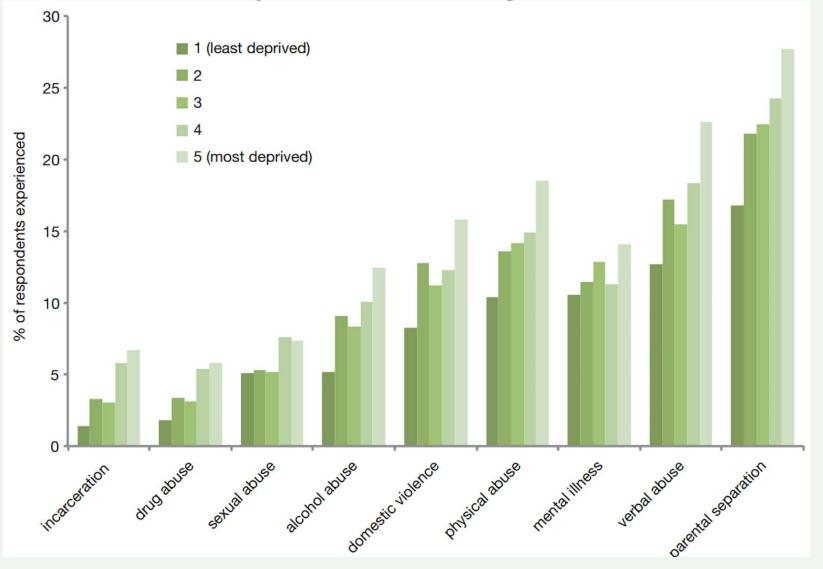
## All cause mortality <50 years by prevalence of ACEs



Kelly-Irving M et al. EJ Epidemiology. 2011

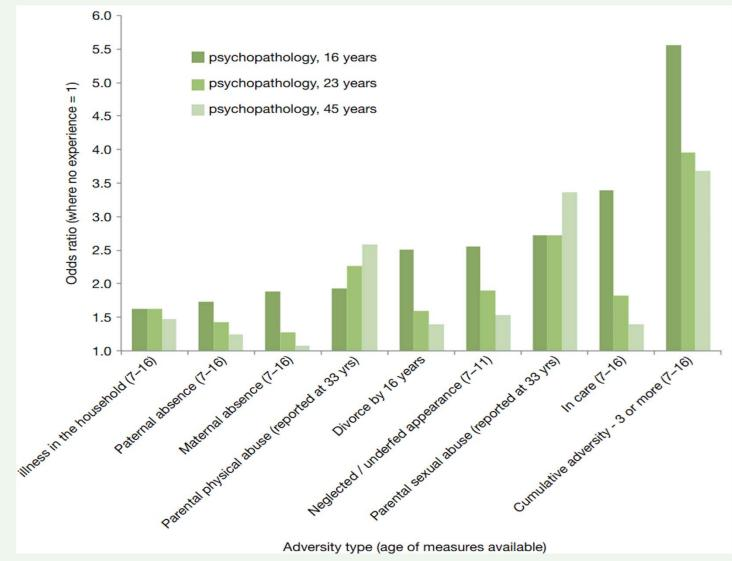


#### **ACEs by income England 2013**






#### **Psychopathology by ACE type**





# **Adverse Childhood Experiences: England**



Bellis et al., 2014

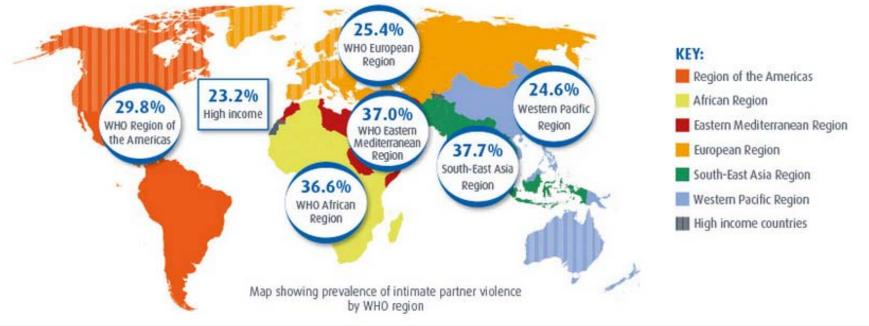




# **Global prevalence**



throughout the world will experience physical and/or sexual violence by a partner or sexual violence by a non-partner



Source: WHO Global and regional estimates of violence against women, 2013

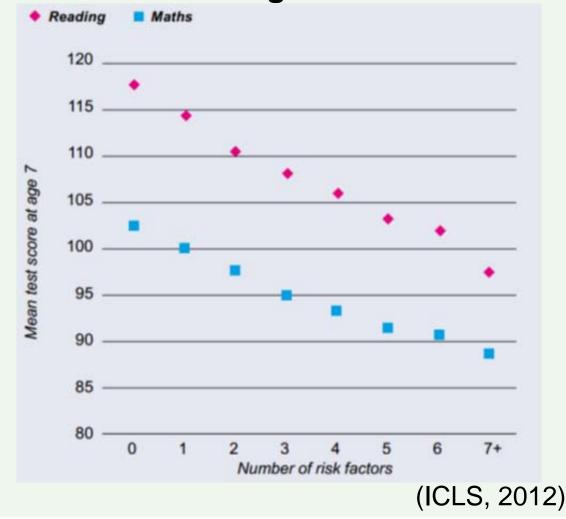


### Marmot Review: 6 Policy Objectives

- A. Give every child the best start in life
- B. Enable all children, young people and adults to maximise their capabilities and have control over their lives
- C. Create fair employment and good work for all
- D. Ensure healthy standard of living for all
- E. Create and develop healthy and sustainable places and communities
- F. Strengthen the role and impact of ill health prevention



### Inequalities in cognitive development by multiple factors, UK Cognitive test scores at age 7

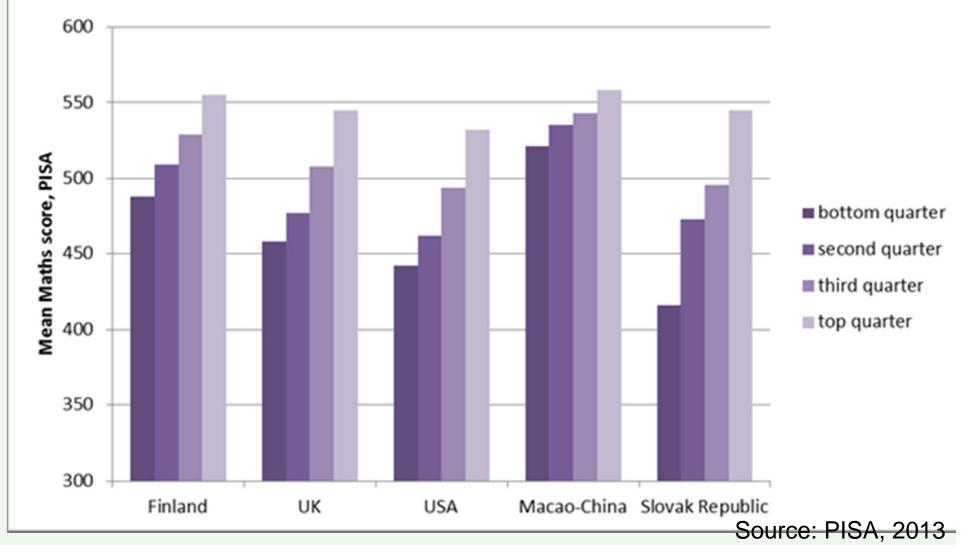


- Low birth weight
- Not being breastfed
- Maternal depression
- Having a lone parent
- Median family income <60%</li>
- Parental unemploymen
- Maternal qualifications
- Damp housing
- Social housing
- Area deprivation (IMD)





# Within country maths results by quarters of ESCS (economic social and cultural status), PISA, 2013





### Marmot Review: 6 Policy Objectives

- A. Give every child the best start in life
- B. Enable all children, young people and adults to maximise their capabilities and have control over their lives
- C. Create fair employment and good work for all
- D. Ensure healthy standard of living for all
- E. Create and develop healthy and sustainable places and communities
- F. Strengthen the role and impact of ill health prevention

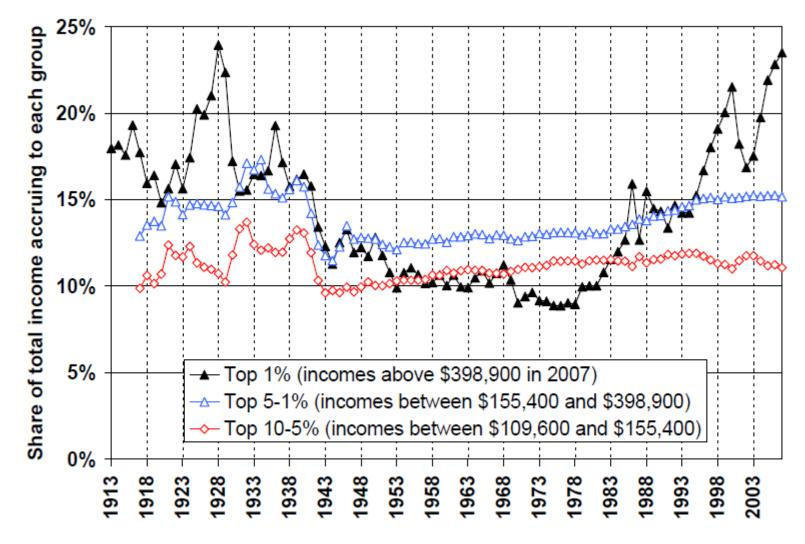


### Marmot Review: 6 Policy Objectives

- A. Give every child the best start in life
- B. Enable all children, young people and adults to maximise their capabilities and have control over their lives
- C. Create fair employment and good work for all
- **D. Ensure healthy standard of living for all**
- E. Create and develop healthy and sustainable places and communities
- F. Strengthen the role and impact of ill health prevention



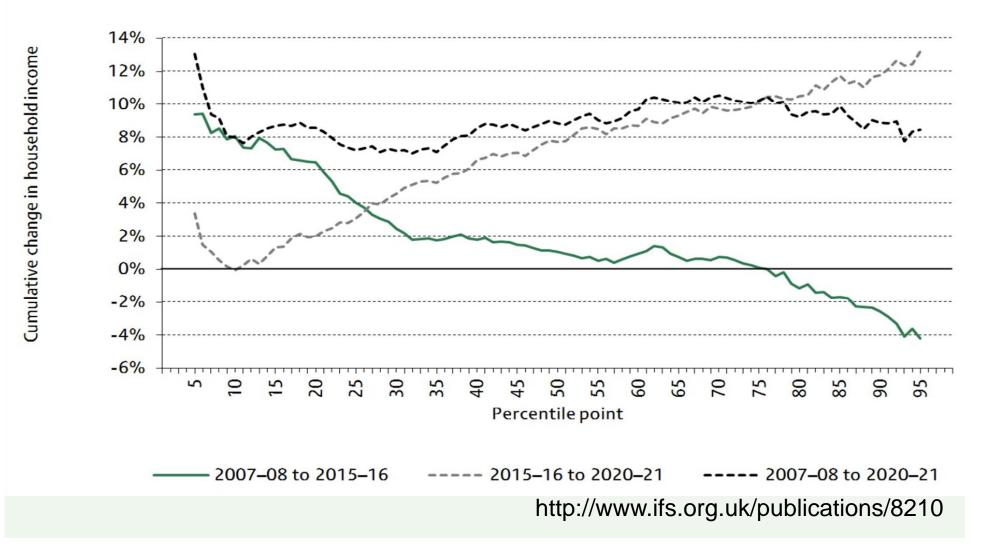
# Trends in income share among top income decile. US: 1913-2007



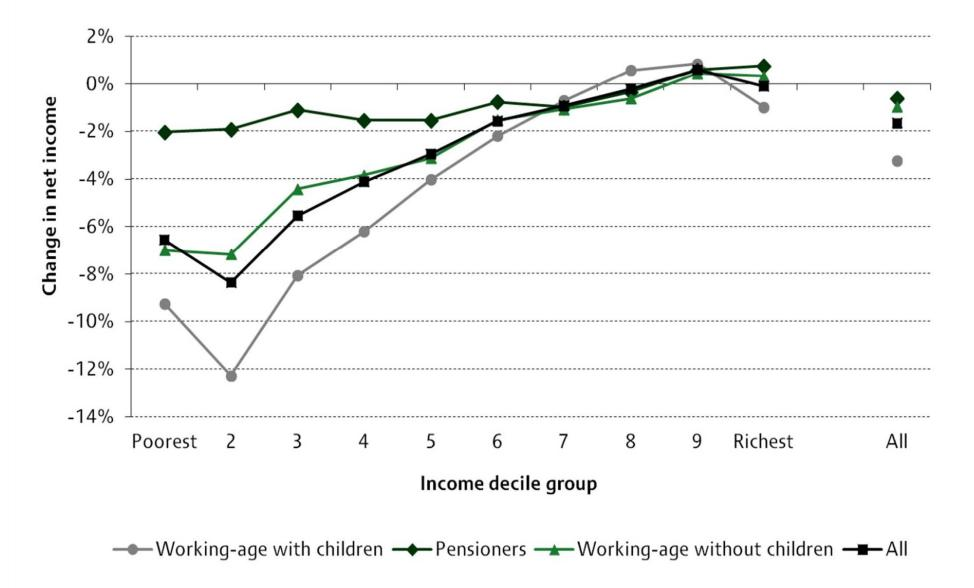




## Chart 1: Change in real household income by percentile point: 2007–08 to 2020–21 [Download the data in Excel]



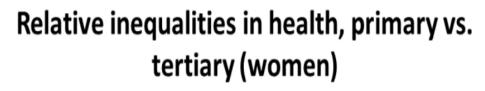
#### Chart 4: Long-run impact of tax and benefit reforms introduced between May 2015 and April 2019 by income decile and household type (including universal credit) [Download the data in Excel]

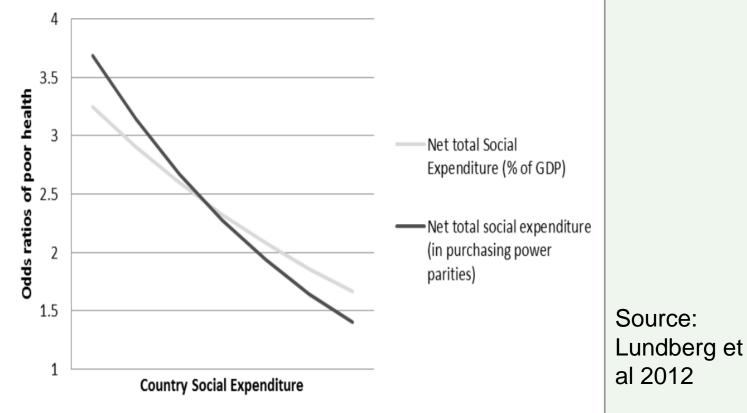






# Shocking news: Welfare spending improves health and reduces inequality

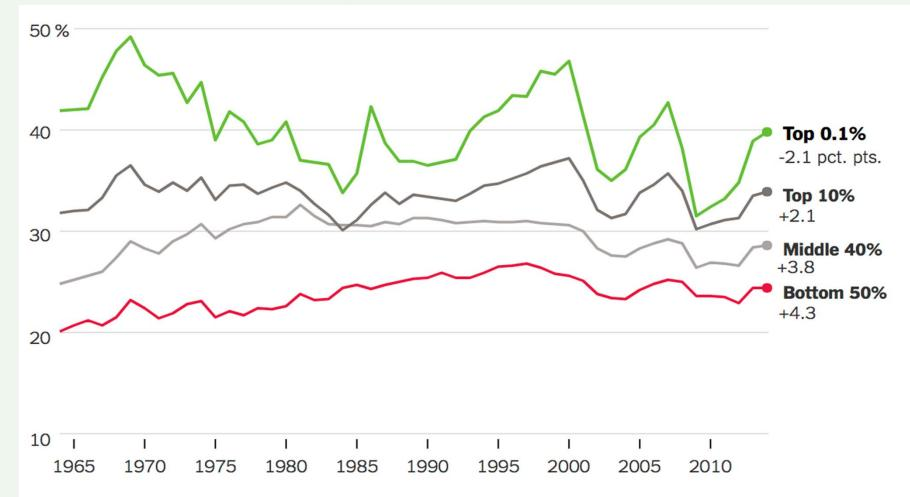






# A Less Progressive Tax Code USA

Total tax rate by income group

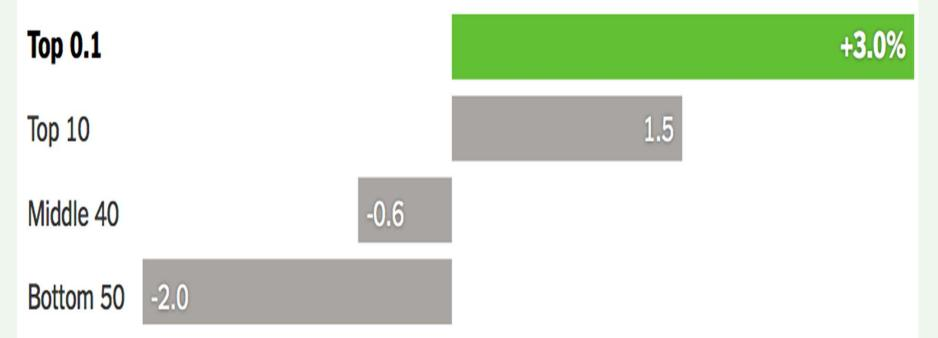


By The New York Times | Source: Thomas Piketty, Emmanuel Saez and Gabriel Zucman





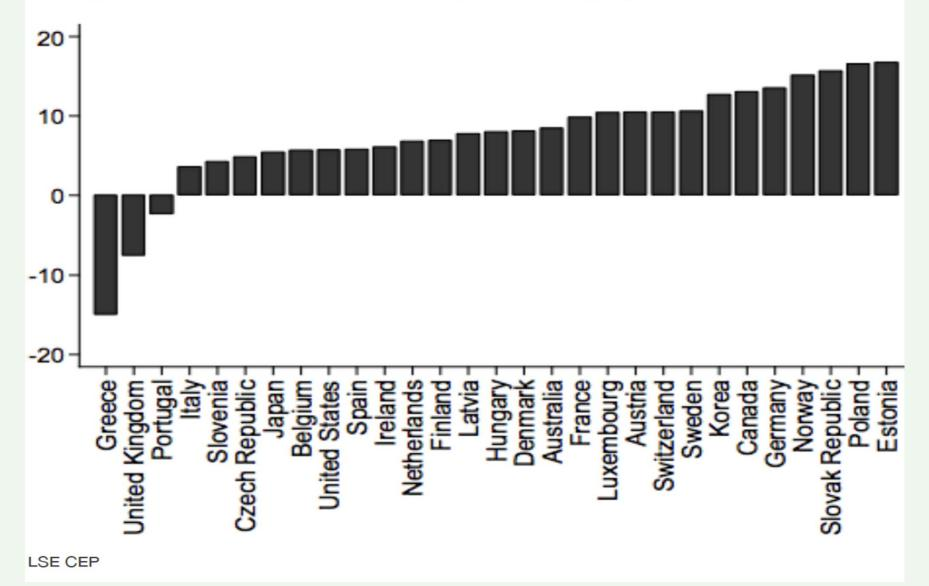
# Change in after-tax income under tax bill, 2027



By The New York Times | Note: Includes effect of spending cuts from deficit reduction. Source: Estimate based on data from William Gale, Surachai Khitatrakun and Aaron Krupkin



#### Figure 5: International average real wage growth, 2007-15








## **Report from the President**

I spent the year as:

WMA President 2015-16





# My two messages in a world of post-fact politics

• Evidence-based policy

• Spirit of social justice

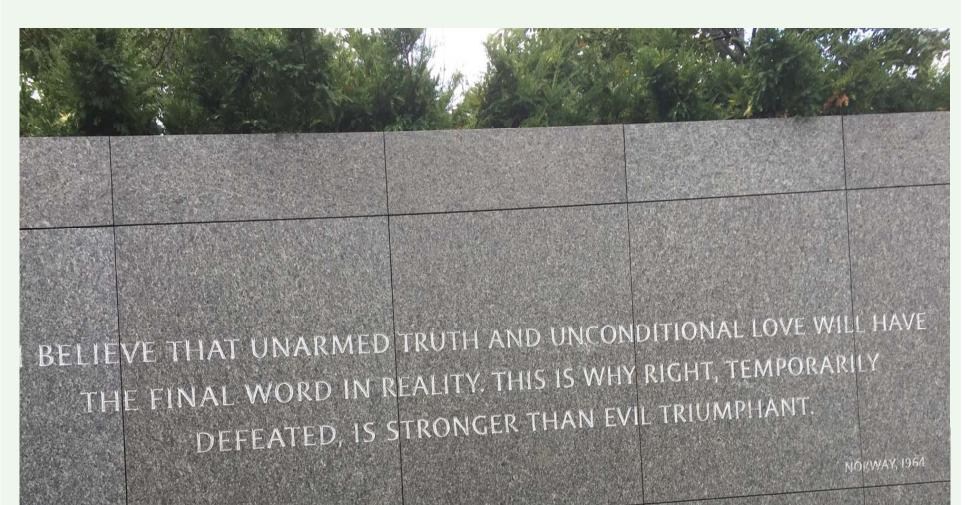
Remember: We said that

"Social injustice is killing on a grand scale"





### **Martin Luther King**







# Mission for Presidency (and life)

## **Health Equity**

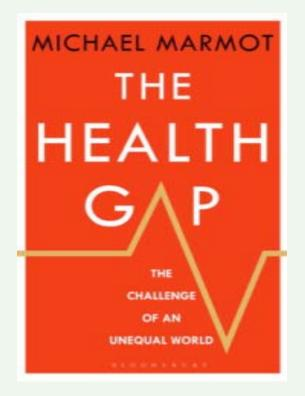
through action on

**Social Determinants of Health** 





### Why treat people and send them back to the conditions that made them sick?







- 1. Workforce Education and Training
- 2. Working with Individuals and Communities
- 3. Health Sector as Employers

# 4. Working in Partnership

5. Workforce as Advocates



# LIFE EXPECTANCY AT BIRTH

	MALE	FEMALE
INDIGENOUS	69.1	73.7
AUSTRALIAN*		
NON	79.7	83.1
INDIGENOUS		
AUSTRALIAN*		

http://www.aihw.gov.au/deaths/life-expectancy/

UCL Institute of Health Equity



-interaction of

# Welcome

Tharawal Aboriginal Corporation

"Your Health. Our Commitment"







Tharawal Aboriginal Medical Service

At Tharawal A.M.S. we have;

G.P.s

**Registrar Doctors** 

Students

Specialists









The popular Belly Cast Program

We also have a Breast Feeding Support Program



#### What we do

Educational gatherings before pregnancy, during pregnancy and after birth of baby.

Pregnancy and Postnatal Care at clinic or at their home.

Care for women and baby after the delivery.

Ongoing support, education, and baby checks up to the youngest child is five.

Development of resources for families around parenting.





#### **KEY PERFORMANCE INDICATORS**

In 2014,100% of Souths Cares 'School to Work' Students achieved the HSC and moved into employment or further education.

Over4000 of direct community engagement by South Sydney Rabbitohs players annually.

Donations valued at over \$200, 00provided to the community in 2014/15 Financial Year.





#### **On-site Outreach Services**

We provide key services for our clients and community that is in a safe and private environment on a weekly basis

This results in a speedier outcome

#### Legal Services

#### Department of Housing

Centrelink

#### **Disability Support**









#### Waranwarin

20 children graduated in 2015

60 children enrolled 2015







#### **Family Support Program**

The Deadly Homework Club

Parenting Programs in partnership with Brighter Futures

Community Kitchen held at Waranwarin Child and Family Centre



and more







Every family complete adult and child health checks link to speech, audiology, optometry and dental



#### Every family attends either;

Triple P parenting,

123 Magic

or grass roots parenting.



### **UCL**

# 

Contact the AMS DAA Unit for Inselment options on as 9319 5823 Monday - Friday between Dum - Epm In HELPLINE 1800 888 SM. For investigate automatics contact 001

#### RIEVE THE ISS OF A ILD THAT IS ILL ALIVE

Contact the AMS D&A Unit for treatment on 9319 S823 Monday - Friday behave UR HELPUNE 1800 891 236. For remeter avent

# DESTROMISED ME DESTROYS FAMILIES

Contact the AMS D&A Unit for treatment options on es (8319 D823 Monday – Friday between Ram – Spm 0.49 HE/PL/94E 1800 BM 239. For immediate assistance contact too

# ILDST MUM

Contact the AMS D&A Unit for treatment res 9019 SR23 Monday - Friday between 24 HOUR HELPENE up 88236 for revealed and an



Contact the AMS DBA Unit for treatment options a mission State Manday – Friday between Rem – Sp 24 +CUR HE, PLAE: 1000 888 22M for which exclude a subserved states

# AFFECT YOU- IT

Centract the AMS D&A Unit for treatment options on any 9319 S823 Monday – Friday between 9am – 3pm 4 HOUR HELPUNE 1600 588 235. For treatment and treat central 000 to remember any in the treatment of the set o Weekly clinics held in our medical building



Drug & Alcohol

Education

Awareness

Support in rehabilitation







The freshest seasonal fruit and vegetables delivered to your door every week

Our community members volunteer to pack the boxes ready for delivery

Working together with community and local businesses to ensure quality healthy produce is provided for our mob

















#### **Bringing Them Home**











# Reaction to my discussion of economic inequalities

# Welcome to Fantasy Land